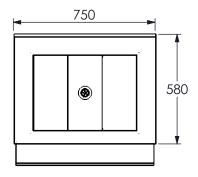
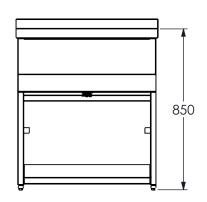
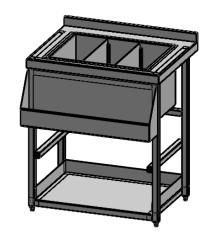
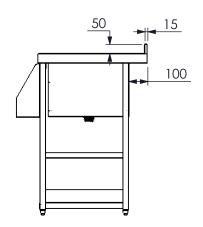
MB-IWS Assembly









MATERIAL:	Stainless Steel
GRADE:	
THICKNESS:	
FINISH:	240 Grit

PARRY			
Built	for purpose		

				FIN
PRODUCT:	DRAWN:	StefanL		Unle dime Toler
PART NAME: FB-IWS Assembly CONFIG: N/A	REVISION:	1		Ang PD =
DWG LOCATION: 1:\1 PRODUCT RANGE\FLEXI-BAR\Ice Well Station\IWS\	CREATION	DATE:	20/02/2023	PU = BD = BU =
COPYRIGHT (C) PARRY CATERING EQUIPMENT (MIDLANDS) LTD	LAST UPDA	TED: 2	27/02/2023	the

Please allow the following for stainless steel bends in a 10mm V:
Steel Push Through Value
0.8MM S/S = 0,92MM
0.9MM S/S = 0,92MM
1.2MM S/S = 1,27MM
1.2MM S/S = 1,27MM
2.MM S/S = 1,45MM
2.MM S/S = 1,45MM
7.MM S/S = 1,45MM
8.MM S/S = 1,45MM
9.MM S/ Unless otherwise specified dimensions are in milimeters. Tolerance: £0.5 Angular: £0.5 PD = Paper Down PU = Paper Down PU = Paper Up BD = Burrs Up No allowance has been made on the drawing for push through values.